



NYS Makes the Nice List!



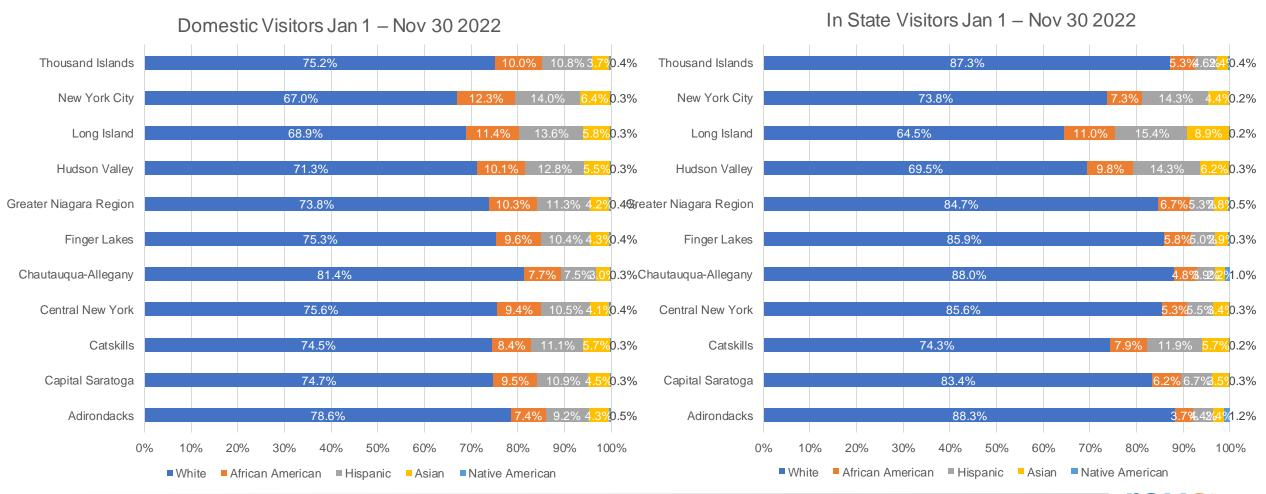
He's making a database
He's sorting it twice
SELECT *
FROM contacts
WHERE behaviour = 'nice'

SQL Clause is coming to town





Out of state U.S. visitors to NY regions are generally more diverse than instate visitors

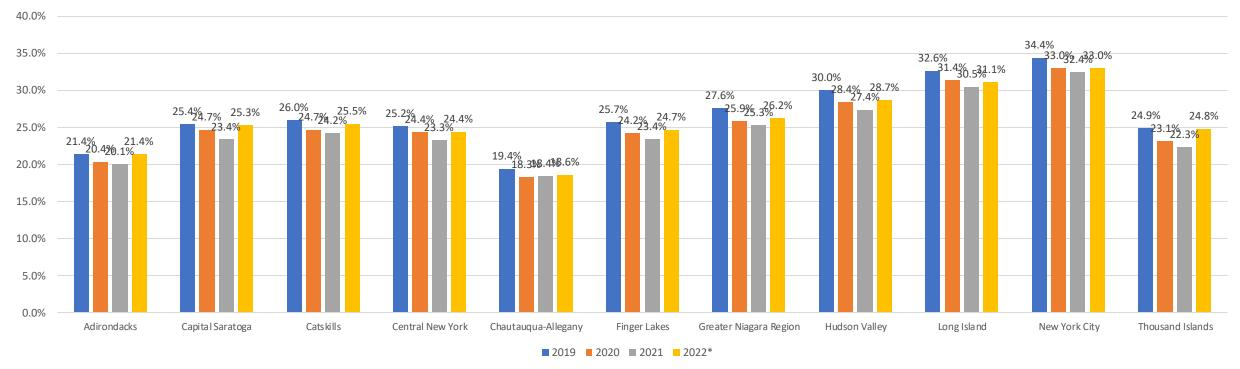






Out of state U.S. visitors: 2019 – 2022 Ethnicity Distribution By Region

Domestic Visitors - % of Non-White Visitors by Region



- 2020 and 2021 saw a drop in diversity of visitors across all regions of New York State
- Diversity of Domestic visitors has increased in 2022

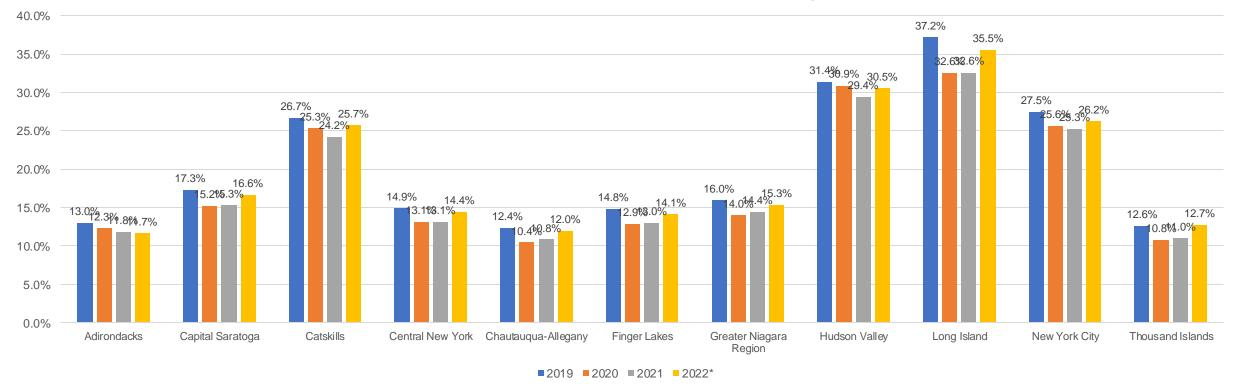
Demographic data provided by the U.S. Census Bureau - American Community Survey (ACS) Data applies to sample of U.S. Visitors ONLY *Jan-Nov 30 2022





In-state U.S. visitors: 2019 – 20-22 Ethnicity Distribution By Region

In State Visitors - % of Non-White Visitors by Region



- 2020 and 2021 saw a drop in diversity of In-State visitors across all regions of New York State
- Diversity of In-State visitors has increased in 2022

Demographic data provided by the U.S. Census Bureau - American Community Survey (ACS) Data applies to sample of U.S. Visitors ONLY *Jan-Nov 30 2022

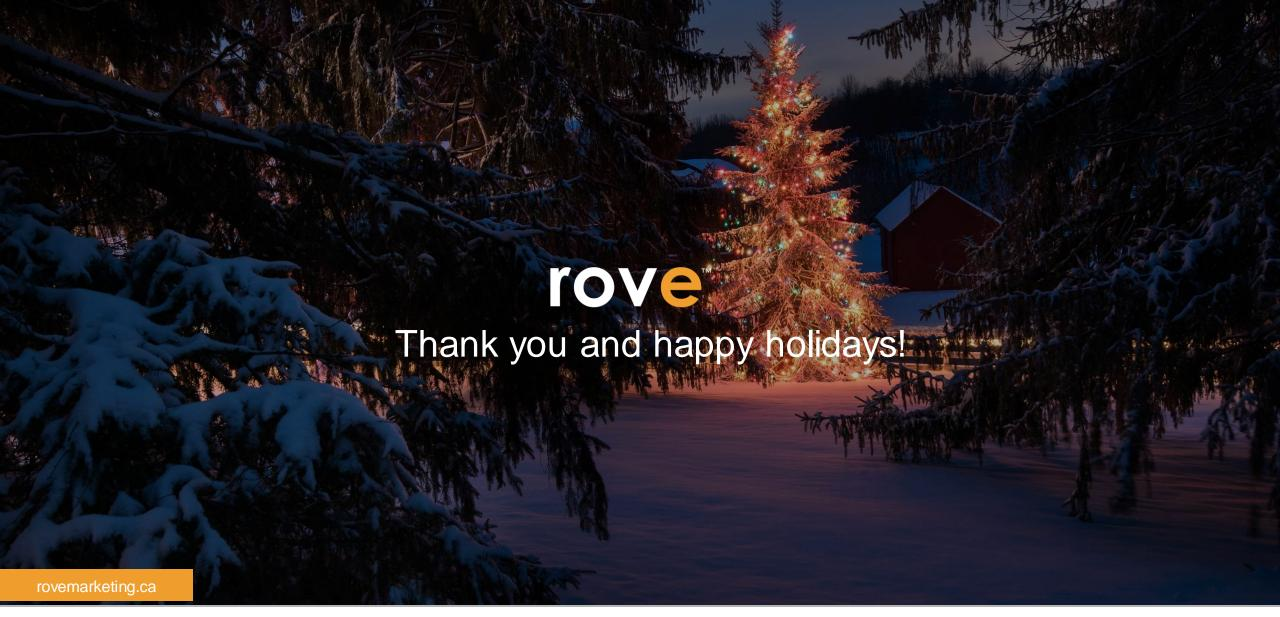


Rove Update - On the Horizon

In Rove News...

- EDA Grant /Dataset Updates
 - Mobile location Data (Near)
 - Short Term Rental Data (AirDNA)
 - Rating and Review Destination Performance Data
 - Survey Data (Visitor Satisfaction, Resident Sentiment, Workforce)
 - Epsilon Digital Media
 - Visa Data
 - Canadian Visitor Profile Data
 - Destination Insights Platform (The SHED)
- Updated Dashboards
 - Mobile Location Data
 - Short-Term Rental Data
- State Level Data Integration
 - Historical Tourism Economics Data (Beta Version)
 - New York State Labor Data





James Sauter

Partner, Co-Founder james.sauter@rovemarketing.ca (416) 817 7705

